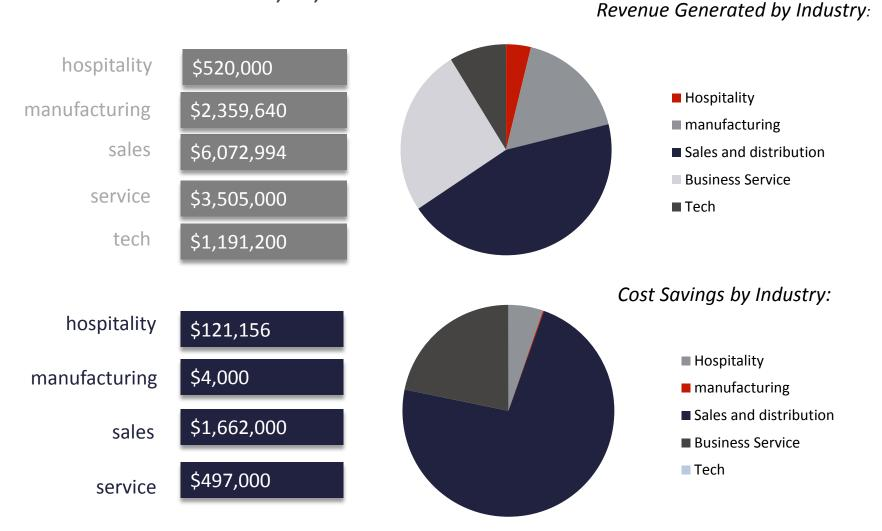
2011-2014 Australia

 Revenue Generated:
 13,648,834

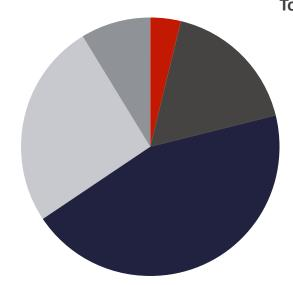
 Cost Savings:
 2,284,156

 Total:
 15,932,990



Revenue Generated by Industry:

\$520,000	hospitality
\$2,359,640	manufacturing
\$6,072,994	sales
\$3,505,000	service
\$1,191,200	tech



 2011-2014 Australia
 Image: Constant Series

 Revenue Generated:
 13,648,834

 Cost Savings:
 2,284,156

 Total:
 15,932,990

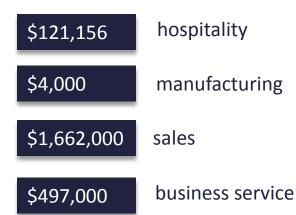
Hospitality

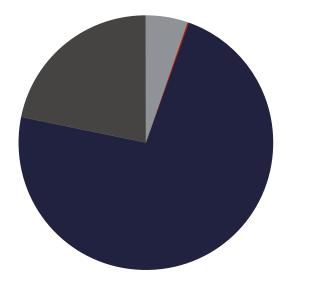
manufacturing

Sales and distribution

Business Service

Cost Savings by Industry:





Hospitality
manufacturing
Sales and distribution
Business Service
Tech